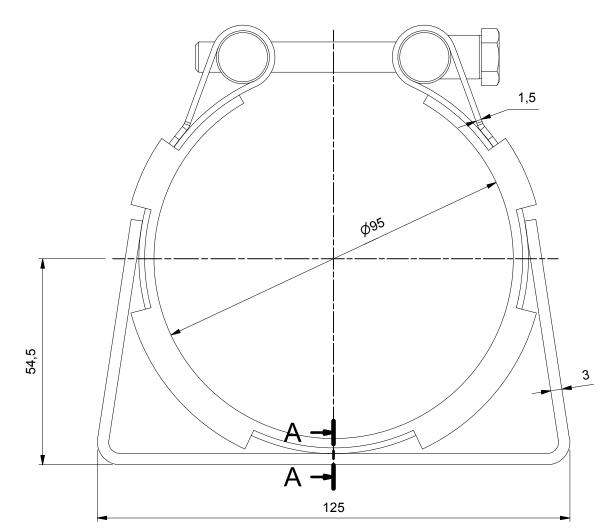
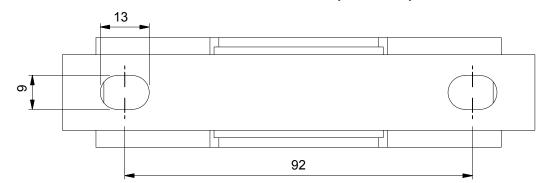
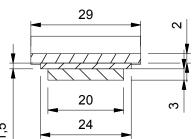
## Front view (1:1)



Bottom view (1:1)



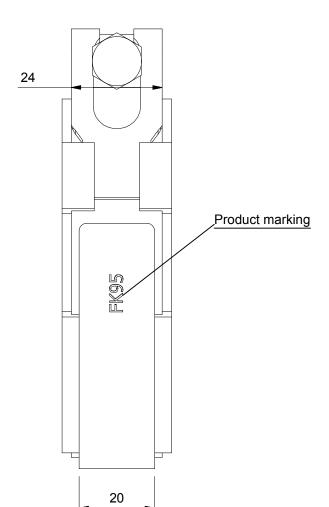
## A-A (1:1)



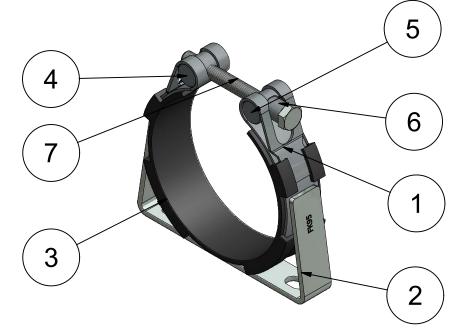
NOTICE TO PERSONS RECEIVING INITIO DAMPING AND/OK TECHNICAL INFORMATION:

MPC Industries BV claims proprietary rights to the material disclosed hereon. This drawing and/or technical information is issued in confidence for engineering information only and may not be reproduced or used to manufacture anything shown or referred to hereon without direct written permission from MPC industries BV her user. This drawing and/of technical information is the property of IMPC industries BV and is loaned for mutual assistance to be returned when its purpose has been served.

# Side view (1:1)



#### Parts identification (1:2)



| Item | Qty | Description          | Material                          |  |  |  |
|------|-----|----------------------|-----------------------------------|--|--|--|
| 1    | 1   | Clamp part           | Zinc plted Steel, Mild            |  |  |  |
| 2    | 1   | Console              | Zinc plted Steel, Mild            |  |  |  |
| 3    | 1   | Rubber part          | EPDM Rubber Shore hardness 65°±5° |  |  |  |
| 4    | 1   | Trunnion Ø14x23xM8   | Zinc plted Steel, Mild            |  |  |  |
| 5    | 1   | Trunnion Ø14x23xØ8,5 | Zinc plted Steel, Mild            |  |  |  |
| 6    | 1   | Spacer Ø11.6x11x1.2  | Zinc plted Steel, Mild            |  |  |  |
| 7    | 1   | Hex head screw M8x75 | Zinc plted ST 8.8                 |  |  |  |

# Product mark: FK95

|     |  | Revision history  |                |                          |  |                            |  |            |           |  |
|-----|--|---|----------------|--------------------------|--|----------------------------|--|------------|-----------|--|
|     | Rev.   | Date  |                |                          | Description                                    |                            |  | AUTHOR     |           |  |
| I   | -  | - 26-4-2004 Drawing created   |                |                          |  |                            |  |            | Martin    |  |
|     | 1  | 1 23-5-2013 Inventor drawing created  |                |                          |  |                            |  |            | gyula     |  |
|     | 2  | 19-2-2014   | Drawing renewe | ed                       |  |                            |  | gyula      |           |  |
| Ī   |  |   |                |                          | Material:                                      | Dimensions: -              |  |            |           |  |
|     |  |   |                |                          | Doc no.: FK95.dwg                              |                            |  |            |           |  |
|     | G  | INDUSTRIES  |                |                          | Third angle projection: Part number:  MPC-FK95 |                            |  |            |           |  |
|     | Drawn by: gyula Creation da Checked by: Checked da |   |                | Creation date: 23-5-2013 |  | Description:               |  |            | Revision: |  |
|     |  |   |                | ate:                     |  | IPC Industries Accumulator |  | 2          |           |  |
| or  | Scale  | 1:1   | Un             | nits:                    | mm   | clamp type 1, Ø90-95mm, W1 |  |            | Format:   |  |
| ose | Status: Released                                   |   |                |                          |  |                            |  | <b>A</b> 3 |           |  |
| ſ   |  | MPC Industries B. V. Badweg 38 8401 BL Gorredijk Postbus 225 8400 AE Gorredijk. Tel.: . 0513 465477 Fax:. 0513 465736 |                |                          |  |                            |  |            |           |  |