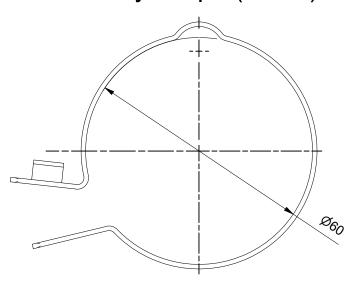


Delivery shape (1:1)



M. Wiersma

ENGINEER

1. ALL TOLERANCES TO THE TABLE DETAILED BELOW

STANDARD TOLERANCE FOR BLANKING/PUNCHING OF METALPARTS (NOT ACROSS BENDS)

DIMENSION TOLERANCE

<30 ±0,2 30<120 ±0,3

2. STANDARD TOLERANCE FOR DIMENSIONS ACROSS BENDS/FORMED PARTS:

DIMENSION TOLERANCE

<30 ±0,4

30<120 ±0,7

3. STANDARD TOLERANCE FOR PUNCHED HOLES:

DIMENSION TOLERANCE

<30 ±0,4

30<120 ±0,7

4. GENERAL ANGULAR TOLERANCE ±1.

5. ALL DIMENSIONS ARE TO INTERSECTIONS UNLESS OTHERWISE STATED AND APPLY TO FINISHED

6. REMOVE ALL BURRS AND SHAPR EDGES.

7. COMPONENT MUST CONFORM TO TRIUMPH STANDARD S6060-19 SECTION 8.3 (1:L2)

8. ALL RADII AS BELOW UNLESS OTHERWSISE STATED:

- INTERNAL BEND RADII 1,8 ±2

- CORNER RADII 2,0 ±0,5

9. ALL COLLARLESS WELD NUTS TO BE AS DEFINED BELOW:

- JIS B1196:2010 SQUARE WELD NUT, TYPE ID, M5X0,8 4MM THICK

- WELD NUT MECHANICAL PROPERTIES TO JISB1196:2010 STRENGTH 5T.

- WELD NUT TO WIDTHSTAND A DIRECT APPLIED TEST TORQUE OF 12,7Nm ACCORDING TO JIS B1196:2010

- FOR ANGULAR ORIENTATION OF WELD NUT, SEE DIMENSION 90° ±5°

10. CALCULATED MASS 0.03 KG

11. MATERIAL IS COILED BAND WITH ROUNDED EDGES (SEE D-D)

12. ALL THREADS MUST CONFORM TO STANDARD THREAD LIMIT PLUG GAUGE 6H, M5 TO DIN 13

INTERNAL IN THE SUPPLIED CONDITION. MASKING OR RE-CUTTING PERMITTED.

13. DRAWING DIMENSIONS APPLY WHEN PART IS CLAMPED USING M5X0,8 FASTENER.

14. CLAMPED CONDITION DIMENSIONS SHOWN. IN FREE CONDITION COMPONENT MUST CLEAR

A Ø60MM CYLINDER. (SEE VIEW DELIVERY SHAPE)

15. PACKAGED TO STANDARD S8020-6

Item	Qty	PART NUMBER	Description	STOCK NUMBER	Material	Sum of Length
1	1	CFD-12056060A-01	Clamp Band	CFD-12056060A-01	AISI 304	221 mm
2	1	OWD-05000020A	Square weld nuts JIS B 1196:2010 M5 aisi 304	OWD-05000020A	AISI 304	



© 2017 MPC INDUSTRIES BV, developed and designed by MPC INDUSTRIES BV

General Tolerances: according to: DIN 2768-vL SURFACE TREATMENT AND OR PROTECTION:

NOTICE TO PERSONS RECEIVING THIS DRAWING AND/OR TECHNICAL INFORMATION: Material: Filename: CFD-12056060A-00.dwg Third angle projection

Art.No: PR013484

Sheet: 1 / 2

MPC Industries BV claims proprietary rights to the material disclosed hereon. This drawing and/or technical information is issued in confidence for engineering information only and may not be reproduced or used to manufacture anything shown or referred to hereon without direct without permission from MPC industries BV to the user. This drawing and/or technical information is the property of MPC industries BV and is loaned for mutual assistance to be returned when its purpose has been served.

THIS DRAWING AND/OR TECHNICAL INFORMATION IS THE PROPERTY OF MPC INDUSTRIES BV DO NOT SCALE FROM DRAWING.

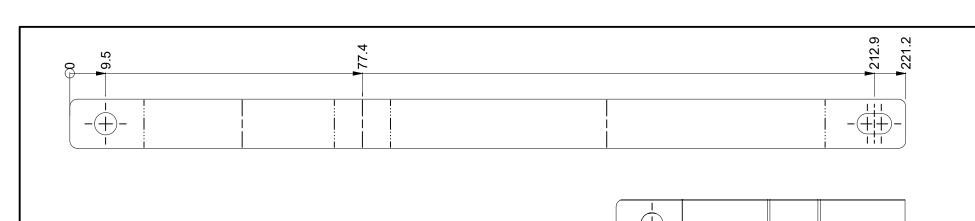
Part number: FD-12056060A-00

Drawn by: M. Wiersma Creation date: 24/07/2019 Checked by: Customer Checked date: 30/08/2019 1:1 Units: Scale Status:

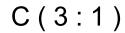
Description: MPC Clip for Brake Hose Revision Format:

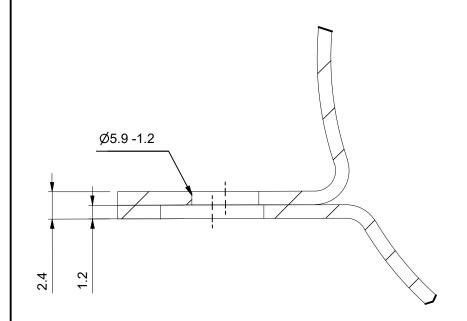
Mass: 0,029 kg

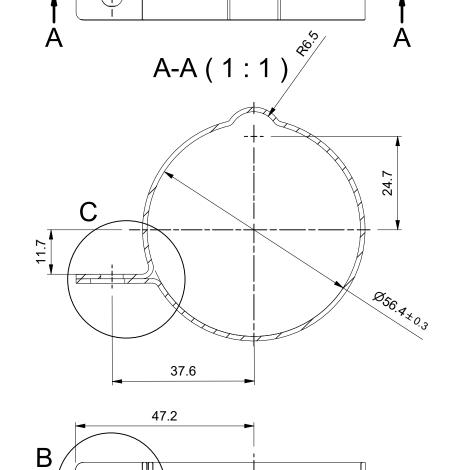
Released MPC Industries B. V. Badweg 38 8401 BL Gorredijk Postbus 225 8400 AE Gorredijk. Tel.: . 0513 465477 Fax: . 0513 465736

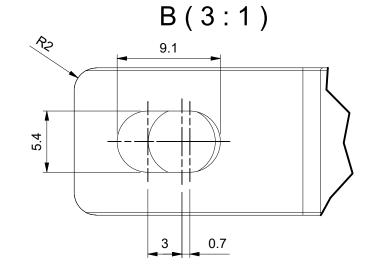




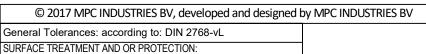












NOTICE TO PERSONS RECEIVING THIS DRAWING AND/OR TECHNICAL INFORMATION: MPC Industries BV claims proprietary rights to the material disclosed hereon. This drawing and/or technical information is issued in confidence for engineering information only and may not be reproduced or used to manufacture anything shown or referred to hereon without direct written permission from MPC Industries BV to the user. This drawing and/or technical information is the property of MPC Industries BV and is boared for multual assistance to be returned when its purpose has been served. This DRAWING AND/OR TECHNICAL INFORMATION IS THE PROPERTY OF MPC INDUSTRIES BV

Released

Material: AISI 304 Art.No: CFD-12056060A-01 Filename: CFD-12056060A-00.dwg

Sheet: 2 / 2 Part number: Third angle projection:

DO NOT SCALE FROM DRAWING.

Status:

FD-12056060A-01

Drawn by: M. Wiersma Creation date: 24/07/2019 Checked by: Customer Checked date: 30/08/2019 1:1 Units: Scale

Description: Clamp Band Revision Format: **A3**

Mass: 0,027 kg

MPC Industries B. V. Badweg 38 8401 BL Gorredijk Postbus 225 8400 AE Gorredijk. Tel.: . 0513 465477 Fax:. 0513 465736