

Item number: CAA-31875475I

Item	Qty	PART NUMBER	Description	STOCK NUMBER	Material	Length
1	1	AIA-30047000I-01	Base	XPLAT30x3	DC01 C390	204.5 mm
2	1	AIA-30047000I-02	Clamp part	XPLAT30x3	DC01 C390	372 mm
3	1	AIA-30047000I-03	Rubber base	XRUBBER	EPDM Shore 65°±5°	90.5 mm
4	1	AIA-30047000I-04	Rubber clamp part	XRUBBER	EPDM Shore 65°±5°	254 mm

NOTICE TO PERSONS RECEIVING THIS DRAWING AND/OR TECHNICAL INFORMATION:

DO NOT SCALE FROM DRAWING.

© 2017 MPC Clamps Inc, developed and designed by MPC Clamps Inc. General Tolerances: according to: ISO 2768-vL

SURFACE TREATMENT AND OR PROTECTION: Zinc plated DIN50961: Fe/Zn 8-12µm

Mass: 0,447 kg AIA-30047000I-00 Material: ,

Filename: AIA-30047000I-00.dwg

Sheet: 1/6

MPC Clamps Inc claims proprietary rights to the material disclosed hereon. This drawing and/or technical information is issued in confidence for engineering information only and may not be reproduced or used to manufacture anything shown or referred to hereon without direct written permission from MPC Clamps Inc to the user. This drawing and/or technical information is the property of MPC Clamps Inc. and is loaned for mutual assistance to be returned when its purpose has been served.

THIS DRAWING ANDIOR TECHNICAL INFORMATION IS THE PROPERTY OF MPC Clamps Inc. Third angle projection:

AIA-30047000I-00

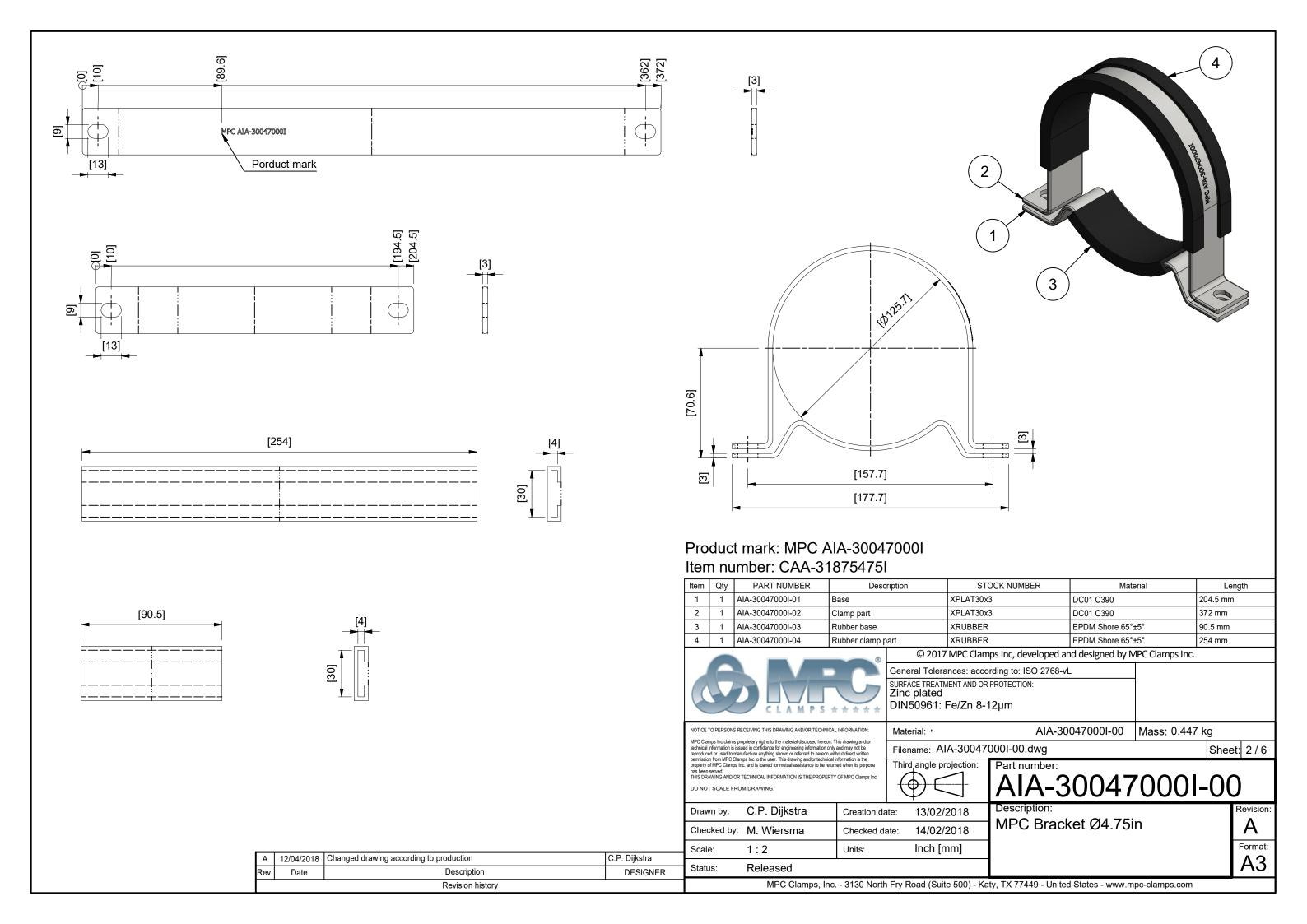
Drawn by:	C.P. Dijkstra	Creation date:	13/02/2018
Checked by:	M. Wiersma	Checked date:	14/02/2018
Scale:	1:2	Units:	Inch [mm]
Status:	Released		

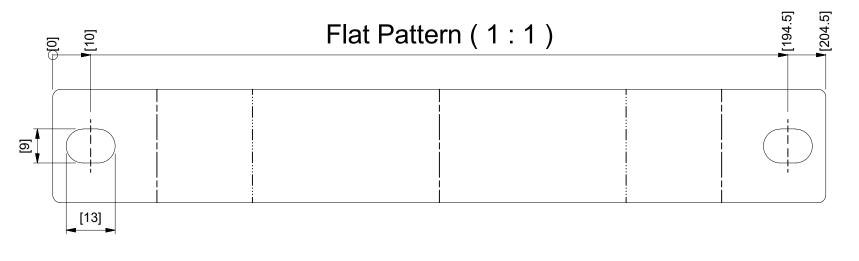
Description.	
MPC Bracket Ø4.75i	n

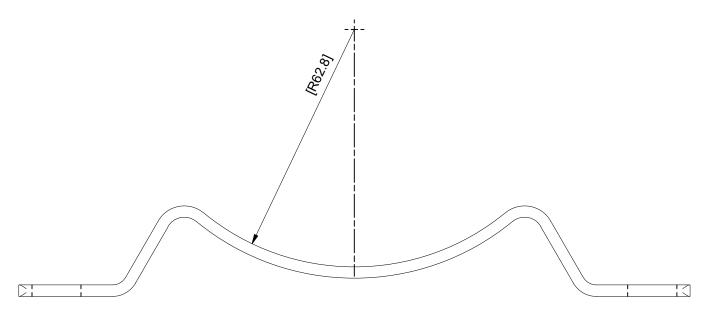
Revision: Format: **A3**

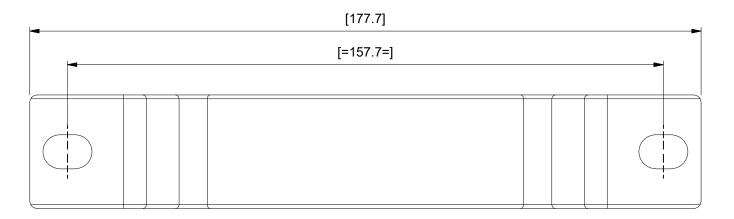
Α	12/04/2018	Changed drawing according to production	C.P. Dijkstra				
Rev.	Date	Description	DESIGNER				
Revision history							

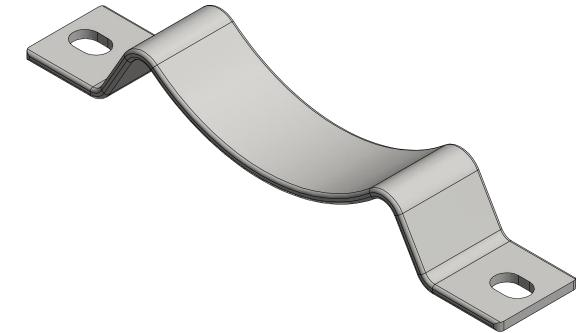
MPC Clamps, Inc. - 3130 North Fry Road (Suite 500) - Katy, TX 77449 - United States - www.mpc-clamps.com













NOTICE TO PERSONS RECEIVING THIS DRAWING AND/OR TECHNICAL INFORMATION:

© 2017 MPC Clamps Inc, developed and designed by MPC Clamps Inc.

General Tolerances: according to: ISO 2768-vL
SURFACE TREATMENT AND OR PROTECTION:
Zinc plated

DIN50961: Fe/Zn 8-12µm

awing and/or

Material: DC01 C390, XPLAT30x3
Filename: AIA-30047000I-00.dwg

Mass: 0,140 kg Sheet: 3 / 6

MPC Clamps Inc claims proprietary rights to the material disclosed hereon. This drawing and/or technical information is issued in confidence for engineering information only and may not be reproduced or used to manufacture anything shown or referred to hereon without direct written permission from MPC Clamps Inc to the user. This drawing and/or technical information is the property of MPC Clamps Inc. and is loaned for mutual assistance to be returned when its purpose has been served.

THIS DRAWING AND/OR TECHNICAL INFORMATION IS THE PROPERTY OF MPC Clamps Inc.

DO NOT SCALE FROM DRAWING.

Third angle projection:

Part number: AIA-30047000I-01

Drawn by: C.P. Dijkstra Creation date: 13/02/2018

Checked by: M. Wiersma Checked date: 14/02/2018

Scale: 1:1 Units: Inch [mm]

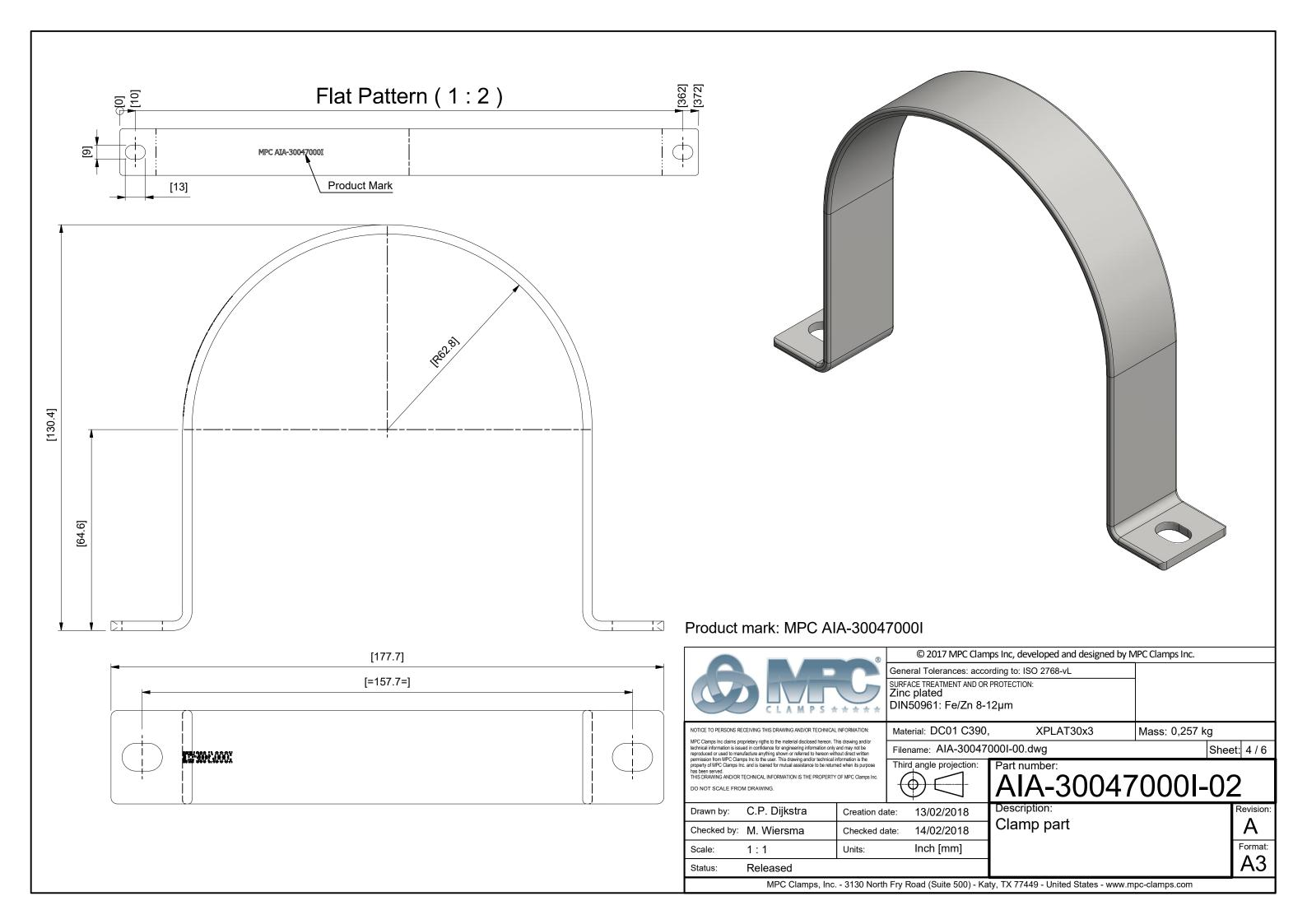
Status: Released

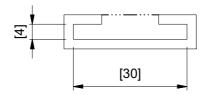
Description: Base

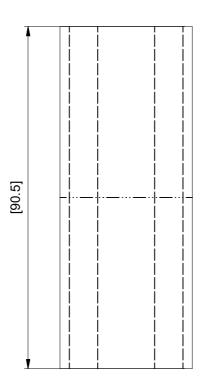
·

Format:

MPC Clamps, Inc. - 3130 North Fry Road (Suite 500) - Katy, TX 77449 - United States - www.mpc-clamps.com









© 2017 MPC Clamps Inc, developed and designed by MPC Clamps Inc.

General Tolerances: according to: ISO 2768-vL SURFACE TREATMENT AND OR PROTECTION:

NOTICE TO PERSONS RECEIVING THIS DRAWING AND/OR TECHNICAL INFORMATION:

MPC Clamps Inc claims proprietary rights to the material disclosed hereon. This drawing and/or technical information is issued in confidence for engineering information only and may not be reproduced or used to manufacture anything shown or referred to hereon without direct written permission from MPC Clamps Inc to the user. This drawing and/or technical information is the property of MPC Clamps Inc. and is loaned for mutual assistance to be returned when its purpose

has been served.
THIS DRAWING AND/OR TECHNICAL INFORMATION IS THE PROPERTY OF MPC Clamps Inc.

DO NOT SCALE FROM DRAWING

Material: EPDM Shore 65°±5°, XRUBBER

Filename: AIA-30047000I-00.dwg

Sheet: 5 / 6

Mass: 0,013 kg

Third angle projection:

Part number: A-30047000I-03

Description: Rubber base

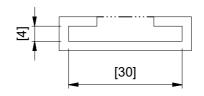
Α Format: Α4

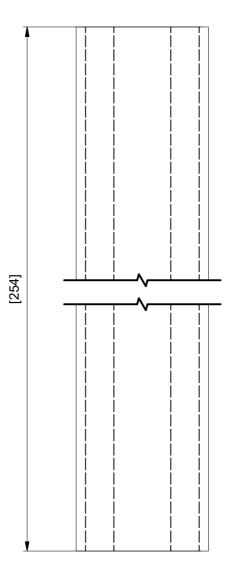
Revision:

MPC Clamps, Inc. - 3130 North Fry Road (Suite 500) - Katy, TX 77449 - United States - www.mpc-clamps.com

Drawn by: C.P. Dijkstra 13/02/2018 Creation date: Checked by: M. Wiersma 14/02/2018 Checked date: Inch [mm] 1:1 Units: Scale:

Released Status:







© 2017 MPC Clamps Inc, developed and designed by MPC Clamps Inc.

General Tolerances: according to: ISO 2768-vL SURFACE TREATMENT AND OR PROTECTION:

NOTICE TO PERSONS RECEIVING THIS DRAWING AND/OR TECHNICAL INFORMATION:

MPC Clamps Inc claims proprietary rights to the material disclosed hereon. This drawing and/or technical information is issued in confidence for engineering information only and may not be reproduced or used to manufacture anything shown or referred to hereon without direct written permission from MPC Clamps Inc to the user. This drawing and/or technical information is the property of MPC Clamps Inc. and is loaned for mutual assistance to be returned when its purpose has been served.

has been served.
THIS DRAWING AND/OR TECHNICAL INFORMATION IS THE PROPERTY OF MPC Clamps Inc.

DO NOT SCALE FROM DRAWING

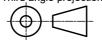
Material: EPDM Shore 65°±5°, XRUBBER

Mass: 0,037 kg

Filename: AIA-30047000I-00.dwg

Sheet: 6 / 6

Third angle projection:



Part number:

Description:

AIA-30047000I-04

Drawn by: C.P. Dijkstra Creation date: 13/02/2018

Checked by: M. Wiersma Checked date: 14/02/2018

Scale: 1:1 Units: Inch [mm]

Rubber clamp part

A Format:

Α4

Revision:

Status: Released

MPC Clamps, Inc. - 3130 North Fry Road (Suite 500) - Katy, TX 77449 - United States - www.mpc-clamps.com