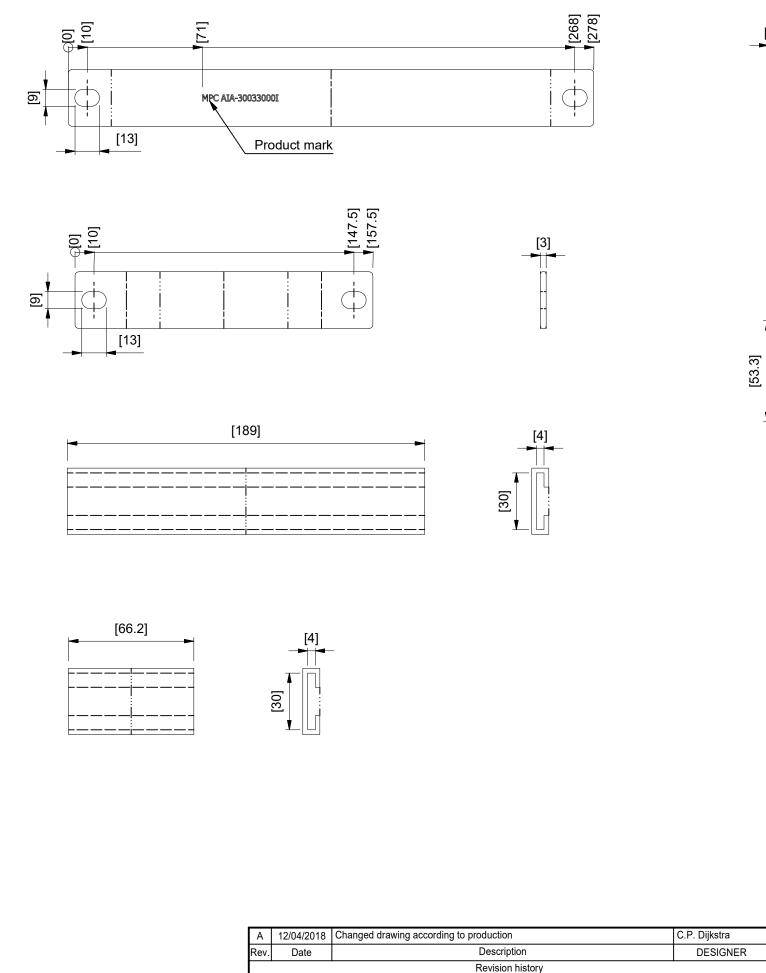
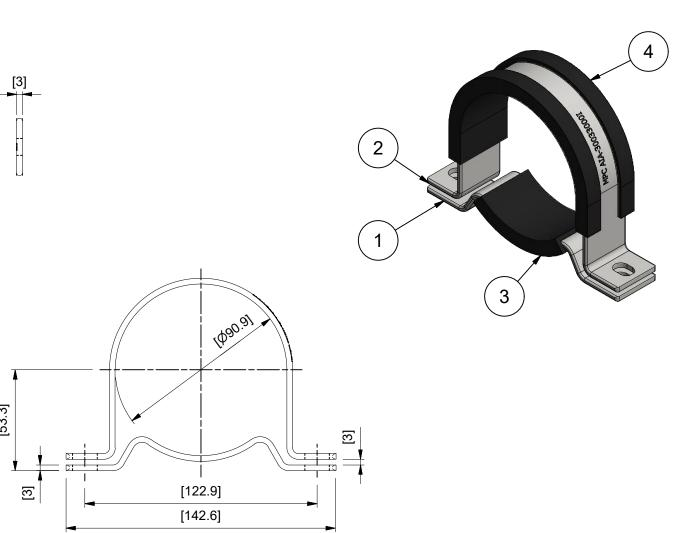


ltem	em Qty PART NUMBER Desc		ription STO		OCK NUMBER	Material		Length	
1	1	AIA-30033000I-01	Base		XPLAT30x3		DC01 C390		157.5 mm
2	1	AIA-30033000I-02	Clamp part	Clamp part		XPLAT30x3		DC01 C390	
3	1	AIA-30033000I-03	Rubber base		XRUBBER		EPDM Shore 65°±5°		66.2 mm
4	1	AIA-30033000I-04	Rubber clamp p	art	XRUBBER	R EPDM Shore 65°:		±5° 189 mm	
						ps Inc, developed a		/IPC Clamps Inc.	
SURFACE TREATMENT AND OR Zinc plated DIN50961: Fe/Zn 8-7									
NOTICE TO PERSONS RECEIVING THIS DRAWING AND/OR TECHNICAL INFORMATION: Material: '						AIA-3	00330001-00	Mass: 0,340	) kg
nemission from MPC Clamps Inc to the user. This drawing and/or technical information is the			Filename: Al		000I-00.dwg Part number:			Sheet: 1 /	
		OR TECHNICAL INFORMATION IS THE PROPE ROM DRAWING.	ERTY OF MPC Clamps Inc.	$\bigcirc \in$		AIA-3	<u>30033</u>	<u>3000</u>	-00
Draw	/n by:	C.P. Dijkstra	Creation da	ite: 13/02/2	2018	Description:			Revisi
Cheo	ked by	·: M. Wiersma	ersma Checked date: 14/02		2018	MPC Bracket Ø3.38in		n	A
Scale	e:	1:1	Units:	Inch [m	וm]				Form
									I A:

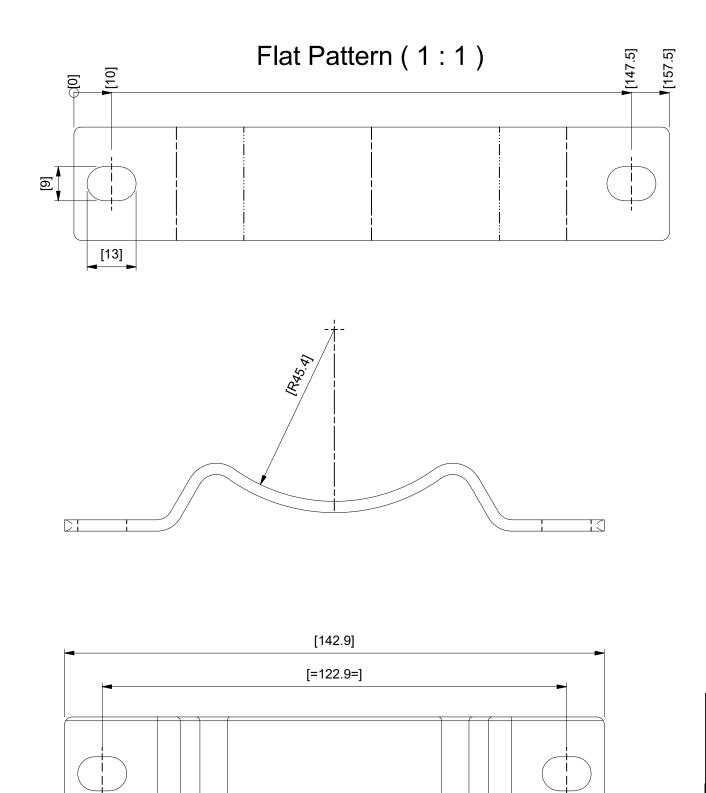


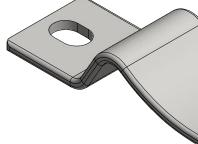




## Product mark: MPC AIA-30033000I Item number: CAA-50810338I

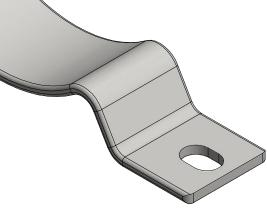
Item Qty PART NUMBER Descri			ription	STO	OCK NUMBER	Material		Length	۱	
1	1	AIA-30033000I-01	Base		XPLAT30x3		DC01 C390		157.5 mm	
2	1	AIA-30033000I-02	Clamp part		XPLAT30x3		DC01 C390		278 mm	
3	1	AIA-30033000I-03	Rubber base		XRUBBER		EPDM Shore 65°±5°		66.2 mm	
4	1	AIA-30033000I-04	Rubber clamp p	art	XRUBBER	R EPDM Shore 65°:		±5°	189 mm	
General Tol SURFACE TRE Zinc plate DIN5096 ' MYC Clamps Inc dains proprietary rights to the material disclosed hereon. This drawing and/or reproduced or used to manufacture anything shown or referred to hereon without direct written reproduced or used to manufacture anything shown or referred to hereon without direct written reproduced or used to manufacture anything shown or referred to hereon without direct written remission from MPC Clamps Into the user. This first without direct written remission from MPC Clamps Into the user. This first without direct written remission from MPC Clamps Into the user. This first without direct written remission from MPC Clamps Into the user. This first without direct written remission from MPC Clamps Into the user. This first without direct written remission from MPC Clamps Into the user. This first without direct written remission from MPC Clamps Into the user. This first without direct written remission from MPC Clamps Into the user. This for written remission from MPC Clamps Into the user. This for written remission from MPC Clamps Into the user. This for written remission from MPC Clamps Into the user. This for written remission from MPC Clamps Into the user. This for written remission from MPC Clamps Into the user. This for written remission from MPC Clamps Into the user. This for written remission from MPC Clamps Into the user. This for written remission from MPC Clamps Into the user. This for written remission from MPC Clamps Into the user. This for written remission from MPC Clamps Into the user. This for written remission from MPC Clamps Into the user. This for written remission from MPC Clamps Into the user. This for written remission from MPC Clamps Into the user. This for written remission from MPC Clamps Into the user. This for written remission from MPC Clamps Into the user. This for written remission fr			General Tolera SURFACE TREATM Zinc plated DIN50961: I Material: , Filename: Al	nces: acco IENT AND OR Fe/Zn 8-1 A-300330	2µm AIA-30 000I-00.dwg		IPC Clamps Inc.		2/(	
property of MPC Clamps Inc. and is loaned for mutual assistance to be returned when its purpose has been served. THIS DRAWING AND/OR TECHNICAL INFORMATION IS THE PROPERTY OF MPC Clamps Inc. DO NOT SCALE FROM DRAWING.			Third angle pr		Part number: AIA-30033000I-00					
Draw	n by:	C.P. Dijkstra	Creation da	ite: 13/02/2	2018	Description:			Re	evisio
Chec	ked by	·: M. Wiersma	M. Wiersma Checked date: 14/02/		2018	MPC Bracket Ø3.38in				A
Scale	e:	1:2	Units:	Inch [m	וm]				Fo	orma
Statu	IS:	Released				1			l A	43
		MPC Clamps In	c - 3130 North	Erv Road (Suite	e 500) - Ka	ty, TX 77449 - United	l States - www.m	nc-clamps.com		

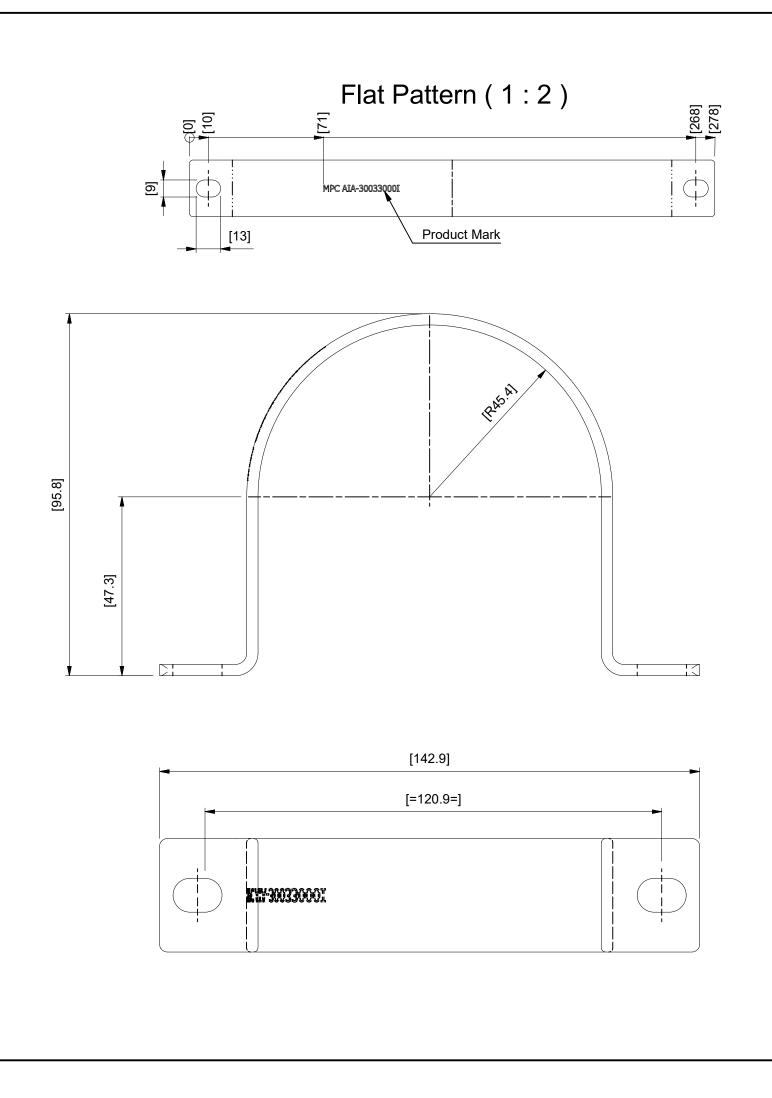


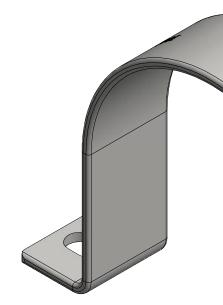


		© 2017 MPC Clamp			
		General Tolerances: accor			
		SURFACE TREATMENT AND OR P Zinc plated DIN50961: Fe/Zn 8-12			
	ECEIVING THIS DRAWING AND/OR TECHNICAL		Material: DC01 C390,		
technical information is issu reproduced or used to man	oprietary rigths to the material disclosed hereon. T ued in confidence for engineering information only ufacture anything shown or referred to hereon with	and may not be nout direct written	Filename: AIA-300330		
property of MPC Clamps In has been served.	nps Inc to the user. This drawing and/or technical in c. and is loaned for mutual assistance to be return	ed when its purpose	Third angle projection:		
THIS DRAWING AND/OR	TECHNICAL INFORMATION IS THE PROPERTY M DRAWING.				
Drawn by:	C.P. Dijkstra	Creation da	ate: 13/02/2018		
Checked by:	M. Wiersma	Checked d	ate: 14/02/2018		
Scale:	Scale: 1 : 1		Inch [mm]		
Status:	Released				
	MPC Clamps, Inc.	- 3130 North	n Fry Road (Suite 500) - Katy		

nps Inc, developed and designed by N	1PC Clamps Inc.					
ording to: ISO 2768-vL						
R PROTECTION:						
12µm						
, XPLAT30x3	Mass: 0,109 k	-				
8000I-00.dwg		Sheet: 3 / 6				
Part number:	~ ~ ~ ~ 1					
AIA-30033000I-01						
Description:		Revision:				
Base		Α				
		Format:				
1		A3				
aty, TX 77449 - United States - www.m	pc-clamps.com					



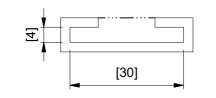


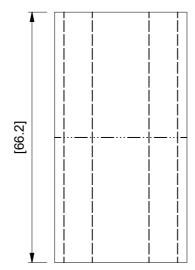


## Product mark: MPC AIA-30033000I

	General Tolerances: acco				
	SURFACE TREATMENT AND OR Zinc plated DIN50961: Fe/Zn 8-1				
NOTICE TO PERSONS RECEIVING THIS DRAWING AND/OR TECHNICAL		Material: DC01 C390			
MPC Clamps Inc claims proprietary rights to the material disclosed hereon. T technical information is issued in confidence for engineering information only reproduced or used to manufacture anything shown or referred to hereon with	and may not be hout direct written	Filename: AIA-300330			
permission from MPC Clamps Inc to the user. This drawing and/or technical in property of MPC Clamps Inc. and is loaned for mutual assistance to be return has been served.	ed when its purpose	Third angle projection:			
THIS DRAWING AND/OR TECHNICAL INFORMATION IS THE PROPERTY DO NOT SCALE FROM DRAWING.	THIS DRAWING AND/OR TECHNICAL INFORMATION IS THE PROPERTY OF MPC Clamps Inc.				
Drawn by: C.P. Dijkstra	Creation da	ate: 13/02/2018			
Checked by: M. Wiersma	Checked da	ate: 14/02/2018			
Scale: 1 : 1	Units:	Inch [mm]			
Status: Released					
MPC Clamps, Inc.	- 3130 North	n Fry Road (Suite 500) - Ka			

nps Inc, developed and designed by N	1PC Clamps Inc.
ording to: ISO 2768-vL	
12µm	
, XPLAT30x3	Mass: 0,194 kg
0001-00.dwg	Sheet: 4 / 6
Part number: AIA-30033 Description:	
Clamp part	Revision: A Format:
aty, TX 77449 - United States - www.m	pc-clamps.com





			© 2017 MPC Clamps Inc, developed and designed by MPC Clamps Inc.				
			General Tolerances: acco				
			SURFACE TREATMENT AND OR				
NOTICE TO PERSONS RECEIVING THIS DRAWING AND/OR TECHNICAL INFORMATION: MPC Clamps Inc claims proprietary rights to the material disclosed hereon. This drawing and/or technical information is issued in confidence for engineering information only and may not be reproduced or used to manufacture anything shown or referred to hereon without direct written permission from MPC Clamps Inc to the user. This drawing and/or technical information is the property of MPC Clamps Inc. and is loaned for mutual assistance to be returned when its purpose has been served. THIS DRAWING AND/OR TECHNICAL INFORMATION IS THE PROPERTY OF MPC Clamps Inc. DO NOT SCALE FROM DRAWING.			Material: EPDM Shor	Mass: 0,010 kg			
			Filename: AIA-30033000I-00.dwg		Sheet: 5 / 6		
			Third angle projection:	Part number: AIA-30033000I-03			
Drawn by:	C.P. Dijkstra	Creation da	ate: 13/02/2018	Description:		Revision:	
Checked by:	M. Wiersma	Checked d	ate: 14/02/2018	Rubber base		Α	
Scale:	1:1	Units:	Inch [mm]			Format:	
Status:	Released					A4	
	MPC Clamps, Inc.	- 3130 North	n Fry Road (Suite 500) - Ka	ty, TX 77449 - United States - www.m	pc-clamps.com		

