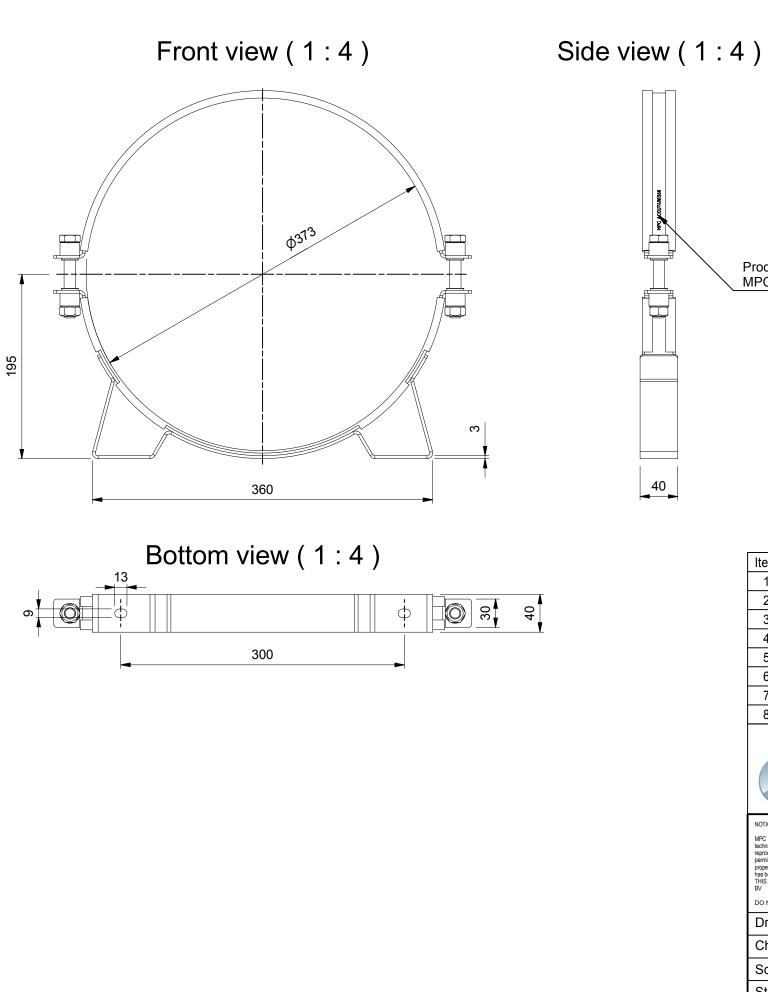
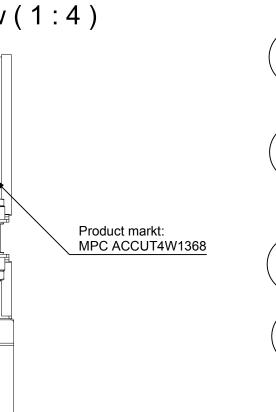
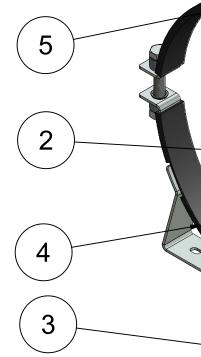
Parts







Item	Qty	Description			
1	1	Lower clamp part			
2	1	Upper clamp part			
3	1	Console part			
4	1	Lower rubber part			
5	1	Upper rubber part			
6	4	Rivet Ø21			
7	2	Screw DIN 933 M12*80 full threaded			
8	2	NUT M12, DIN 934			
			R	© 2013 MPC INDU	
				General Tolerances: according to: DIN 2768-vL	
				SURFACE TREATMENT AND OR PROTECTION:	
NOTICE TO	PERSONS REC	EIVING THIS DRAWING AND/OR TECHNICAL	INFORMATION:	Material:	
technical info	rmation is issue	oprietary rigths to the material disclosed hereon. d in confidence for engineering information only acture anything shown or referred to bereon with	and may not be	Doc no.: ACCUT4W	
permission fr property of N	om MPC Industr IPC Industries B	the BY to the user. The drawing and/or technical information is the BY and is larged for mutual assistance to be returned when its purpose. Third angle projection:		Third angle projection:	
has been ser THIS DRAW BV		CHNICAL INFORMATION IS THE PROPERTY	OF MPC INDUSTRIES	\square	
	CALE FROM	DRAWING.			
Draw	'n by:	Gy.Kardos	Creation	date: 01/09/2015	
Chec	Checked by:			Checked date:	
Scale	Э	1:4	Units:	mm	
Statu	IS:	Released			
MPC Industries B. V. Badweg 38 8401 BL Gorredijk Postbus 225					

identificat	ion(1:4)				
	7				
	Material Zinc plated Steel, Mild Zinc plated Steel, Mild				
	Zinc plated Steel, Mild EPDM Rubber Shore hardness 65° EPDM Rubber Shore hardness 65° Zinc plated, Steel, Mild Zinc plated, ST 8.8 Zinc plated, ST 8.8				
JSTRIES BV, developed a	and designed by MPC INDUSTRIES BV				
/1368.dwg	Dimensions:				
Part number: ACCUT4W1368					
clamp type 4	ies Accumulator , 363-373 mm, W1	Revision: Format: A3			
5 8400 AE Gorredijk. Te	I.: . 0513 465477 Fax:. 0513 465736				